


https://micropublic. wordpress.com/

My Stupid Idea

A Book / Magazine

- -Based around the Building 76 Cell Studios, the work in them and the artists inhabiting them
- -A Contemporary look at a very historic site
- -Creating a time line of sorts showing the evolution of the site and art created
- -Comparing to how the area was used in the past. Both long term and short term



Chosen fields

Photography

- -Taking images and moving image of the "Cells"
- -Documentary Photography
- -Images of Art, Artists and the surrounding areas

Graphic Design

- -Designing a Publication: Either book or magazine/zine
- -Creating the User Interface/Cover


The Planned Outcome

My planned outcome for the ?SCAPE project is a publication of either a book or magazine based on the studio and work spaces of the BCE first years. Including myself.

This publication would be at least x pages long and focus on 2-3 different studios in detail with 2-3 others just in passing. As well as a brief look at the area around them such as the hallways and our lecture rooms.

This would focus on how the spaces and work produced have evolved over the course of the semester with a sort of time line approach to things.

It would consist mostly of photographs with short blocks of text explaining the time, artist and context of the image.



Thats a Stupid Plan. Why do it?

Because the spaces where people work interest me. It tells a lot about a persons work to understand the environment and context in which it was created.

I wish I had this idea from the start of the year to catch the cells in their

"default" state so that I could have a more in depth and longer transformation time line.


During this I hope to capture the studios in a state of constant motion and flux.





Its interesting to look at the different states of the cells currently, based on who is inhabiting them at the time.

Some are cluttered but organised, some are simple and neat, others are just down right messy. (mine)



Stuff I Will Need to Make


-Several concept designs for the cover and page layouts

-2/3 finalized concepts(Printed and bound)

-Several Mockup prints of the publication to confirm sizing, paper stock and layout



- -A collection of images and photos over the next X weeks
- -Some form of branding for the publication both for myself and the final work
- -I will need to seek critiques and focus test the results







Techniques I Need to look at

- -I will need to look at book making techniques, specifically from a design perspective to be able to create an effective and attractive publication
- -Printing and formatting
- -Documentary photography as opposed to artistic photography





floral prints: pretty and girly but still modern. • Lo have a rainbow of colors in my closed but for whe feeling the blues, haha. • All shorts, all the time: every day this week so shorts and tank tops are worn pants this summer has been when going where they love to blast the AC. • Au natural ham natural waves. Some days the curls work to

Stuff I Will Need to Research

- -More advanced Indesign methods for creating books/publications.
- -Techniques for formatting, layouts and printing
- -Binding techniques
- -More on the History of Building 76 and the surrounding area
- -Maybe some looks at Building 1 for further context



People I Will Need to Talk to

This one's easy. Everyone who I intend to photograph, be it them, their work or their spaces. I will need permissions. Many permissions.


It would be good to talk to product designers and graphic designers about advice on creating effective designs and covers.

Anyone with knowledge of print making and publishing.

Probably a good idea to talk to the Copy Center on campus regarding the best formats and layouts to get it printed and bound.



Interesting Stuff







A Brief History of the Universe(ity)









Image References

- Fig 1: "Codex Book Binding." How Did You Make This? | Luxe DIY, 5 Sept. 2013, howdidyoumakethis.com/codex-book-binding/. Accessed 30 Aug. 2017.
- Fig 2: Sweet, Hamish. "Tameem Studio." 2017. JPEG file.
- Fig 3: Sweet, Hamish. "76 Hallway." 2017. JPEG file.
- Fig 4: Sweet, Hamish. "Tiki and Hamish Studio." 2017. JPEG file.
- Fig 5: Sweet, Hamish. "Jack and Tammy Studio." 2017. JPEG file.
- Fig 6: Kuriyama, Emily Anne. "Cool Independent Zines You Should Know About." Complex, Complex, 20 Oct. 2016, www.complex.com/style/2014/03/cool-independent-zines-you-should-know-about/. Accessed 30 Aug. 2017.
- Fig 7: Sweet, Hamish. "Meeting Room." 2017. JPEG file.
- Fig 8: "Posts about photo books on surf and sea design." Surf and sea design, 23 Sept. 2014, surfandseadesign.com/category/photo-books/. Accessed 31 Aug. 2017.
- Fig 10: "Photo Book Frenzy 12×12 Templates." Nettio Designs, 14 Nov. 2014, www.nettiodesigns.com/shoppe/product/photo-frenzy-awitl-12x12/. Accessed 31 Aug. 2017.
- Fig 11: Wallbank, Mark. "Carrington Mental Hospital (Unitec) Building 76 | Paranormal NZ." Paranormal New Zealand, 20 Aug. 2016, hauntedauckland.com/site/building-76-carrington-unitech-auckland-formerly-carrington-mental-hospital/. Accessed 30 Aug. 2017. Fig 12: Sweet, Hamish. "Tiki and Hamish Studio 2." 2017. JPEG file.
- Fig 13, 14, 15: Wallbank, Mark. "Carrington Mental Hospital (Unitec) Building 76 | Paranormal NZ." Paranormal New Zealand, 20 Aug. 2016, hauntedauckland.com/site/building-76-carrington-unitech-auckland-formerly-carrington-mental-hospital/. Accessed 30 Aug. 2017.
- Fig 16: Auckland Council. "Auckland Council Heritage Images." Heritage Images Homepage Auckland Libraries, www.aucklandcity. govt.nz/dbtw-wpd/heritageimages/. Accessed 30 Aug. 2017
- Fig 17, 18: Wallbank, Mark. "Carrington Mental Hospital (Unitec) Building 76 | Paranormal NZ." Paranormal New Zealand, 20 Aug. 2016, hauntedauckland.com/site/building-76-carrington-unitech-auckland-formerly-carrington-mental-hospital/. Accessed 30 Aug. 2017.
- Fig 19: Auckland Council. "Auckland Council Heritage Images." Heritage Images Homepage Auckland Libraries, www.aucklandcity. govt.nz/dbtw-wpd/heritageimages/. Accessed 30 Aug. 2017
- Fig 20: Dugmore, Penny. "United History." Digital New Zealand, www.digitalnz.org/stories/503a95e9125757739200226e. Accessed 31 Aug. 2017.



Personal Images and Personal Experience

Wallbank, Mark. "Carrington Mental Hospital (Unitec) - Building 76 | Paranormal NZ." Paranormal New Zealand, 20 Aug. 2016, hauntedauckland.com/site/building-76-carrington-unitech-auckland-formerly-carrington-mental-hospital/. Accessed 30 Aug. 2017 Auckland Council. "Auckland Council Heritage Images." Heritage Images - Homepage - Auckland Libraries, www.aucklandcity.govt.nz/dbtw-wpd/heritageimages/. Accessed 30 Aug. 2017

"Codex Book Binding." How Did You Make This? | Luxe DIY, 5 Sept. 2013, howdidyoumakethis.com/codex-book-binding/. Accessed 30 Aug. 2017.

Street, Danielle. "Former staff go back to Carrington." Stuff, 28 Jan. 2013, www.stuff.co.nz/auckland/local-news/western-leader/8234807/Former-staff-go-back-to-Carrington. Accessed 30 Aug. 2017.

"National Library." National Library, natlib.govt.nz/. Accessed 30 Aug. 2017.

Dugmore, Penny. "United History." Digital New Zealand, www.digitalnz.org/stories/503a95e9125757739200226e. Accessed 31 Aug. 2017.

"5 Top Tips for Designing Good Photo Book Layouts." Digital Photography School, 12 Jan. 2012, digital-photography-school.com/5-top-tips-for-designing-good-photo-book-layouts/. Accessed 31 Aug. 2017.

"Posts about photo books on surf and sea design." Surf and sea design, 23 Sept. 2014, surfandseadesign.com/category/photo-books/. Accessed 31 Aug. 2017.

Noted. "Documentary: Building One." Noted, 5 May 2017, www.noted.co.nz/culture/movies/documentary-building-one/. Accessed 31 Aug. 2017.